HOW TO IMPROVE YOUR CHILD'S WRITING



How Do You Feel About Writing?

Is this you?



Why?




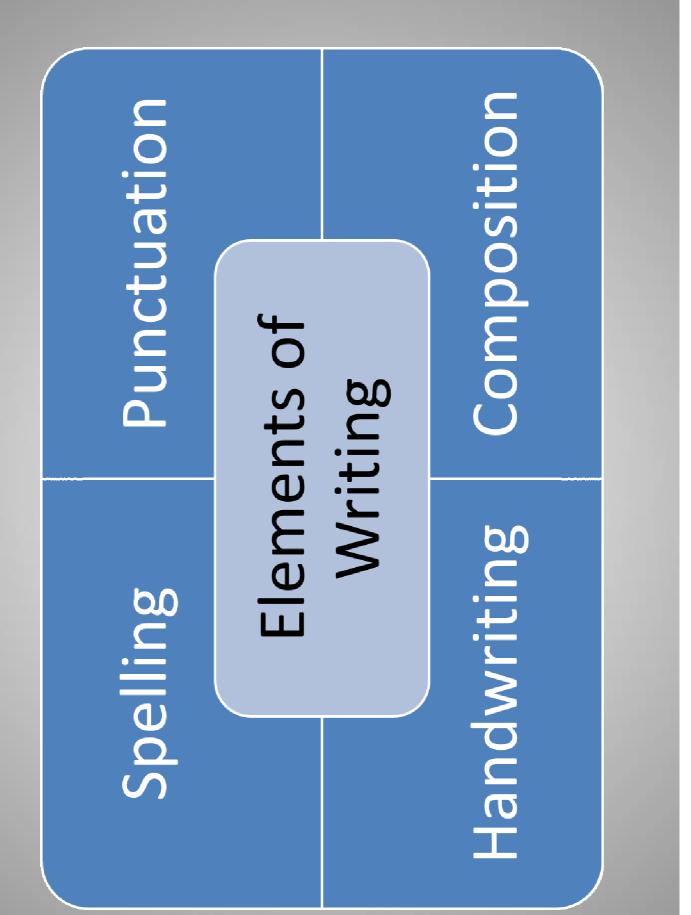
president and the second

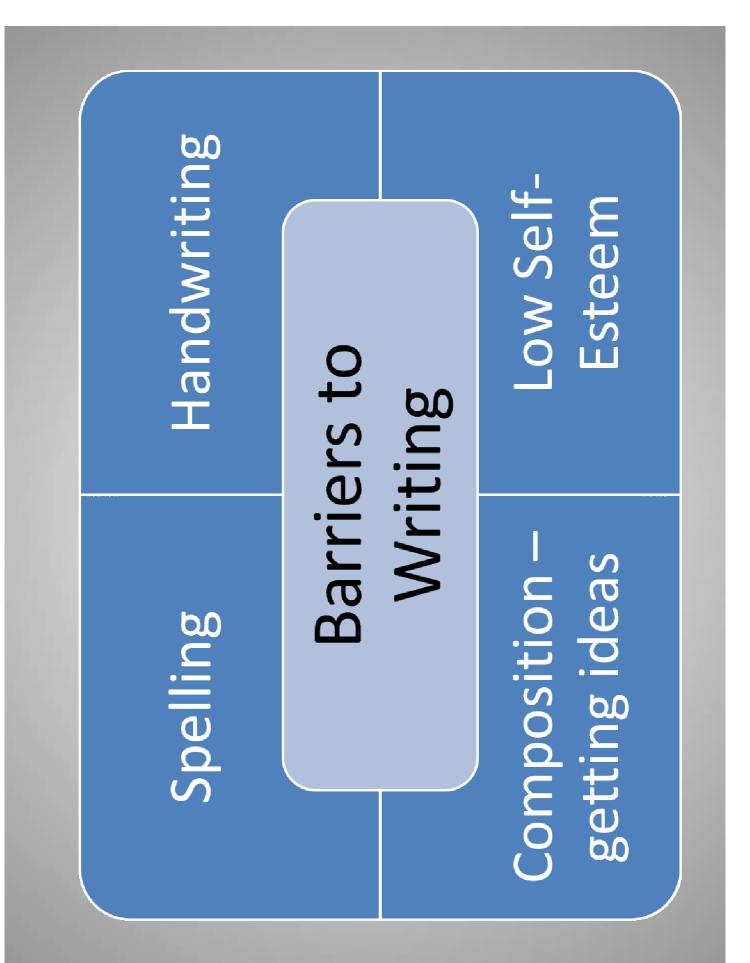




Or is this you?







SPELLING

- Share weekly spellings
- Discuss the sound,
 letter pattern or rule
 used in the list
- Practise writing out spellings using our joined handwriting style





HANDWRITING •Know the school's handwriting model Prompt your child to use the school's handwriting model at home Do a little handwriting

practice

PUNCTUATION
Ask your child to proof-read their homework
Check your child's writing and point out any missing punctuation





COMPOSITION Interact with your child Take time to talk and reflect on experiences •Go on visits Share a wide range of books / texts •Share stories



COMPOSITION
Use real purposes for writing
Let your child see that

you value writing

For what reasons could your child do some writing at home?

What Can You Do to Help Your Child? Low Self - Esteem •Praise all your child's real attempts at writing •Use your child's ideas when composing with your child Tell your child your own/others' 'struggles' with writing Show understanding

How Do We Teach Writing At School?

Reading

• Sharing and enjoying texts together as a class

Talking

- Generating ideas (from text, picture, drama, etc)
- Sharing our thoughts about a text
- Identifying key characteristics of the text type, vocabulary, grammar, etc.

Modelling Writing Teacher models writing, externalising the composition process: generating ideas, selecting 'best' ideas, organising and putting them on the page

How Do We Teach Writing At School?

Shared Writing

Guided Writing

- Teacher scribes whilst the class contributes to the collection of ideas, words, phrases or how ideas go down onto paper
- In small groups or pairs, children compose, edit, improve or reflect upon writing (usually linked to a child's writing target)

Paired / Independent Writing

 Using the skills and ideas already shared, children produce a piece of writing, proof read, edit and improve their work

How Do We Teach Writing At School?

Reading Children's work and Sharing Writing

- The children's work is shared, celebrated and discussed.
- It may be photocopied or scanned into the computer and put on the interactive whiteboard

Assessing Writing At School

Writing Assessment Guidelines:

- AF1 Write imaginative, interesting and thoughtful texts
- AF2 Produce texts that are appropriate to task, reader and purpose
- AF3 Organise and present whole texts effectively, sequencing and structuring information, ideas and events
- AF4 Construct paragraphs and use cohesion within and between paragraphs
- AF5 Vary sentences for clarity, purpose and effect
- AF6 Write with technical accuracy of syntax and punctuation in phrases, clauses and sentences
- AF7 Select appropriate and effective vocabulary
- AF8 Use correct spelling

Setting Targets

Selected pieces from children's work are scrutinised using these criteria; strengths are highlighted and targets are set.



- Know your child's targets in order to provide extra focused support at home
- Discuss the task and ideas before preparing to write. It can also help to 'sleep on it' - after a talk about the expected task and the sharing of ideas. Wait until the next day to put pen to paper.
- Stress the importance of rereading during composition to check for flow of ideas. Proof—reading their work **aloud** will enable them to hear whether the writing flows well and whether any words have been omitted, for example.
- Coming back to a piece of writing the following day can also help a child to freshly identify ways in which to improve their work.
- Ask your child whether they think that they have met their target in this piece of work. Do you agree?
- Celebrate the writing and give lots of praise!

REMEMBER TO PRAISE YOUR CHILD ... EVEN FAMOUS WRITERS HAVE TO WORK HARD TO PLAN, DRAFT, WRITE, EDIT AND REVISE THEIR WRITING!

